

Drawer Warmer Solutions

Cafeterias • Convenience Stores Restaurants & Cafés • Clubs & Bars • Concessions



CDW-3N pg. 2



HDW-2 pg. 3



HDW-2B with optional *Designer* Warm Red drawer fronts *pg. 3*



Convected Drawer Warmer

This Hatco unit is designed to keep a variety of food products hot and flavor-fresh until served. With a single non-humidified cavity and a single electronic temperature control, this unit provides even, dry heat for food products that do not require humidity. With insulated top, sides and back, these drawer warmers provide excellent energy efficiency.

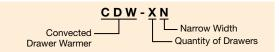
- Digital electronic controller for easy programming
- Low velocity convected air system provides even temperature throughout the cabinet
- Tough, solid chrome handles are angled to avoid contact from passing carts
- Narrow width fits most kitchen footprints
- Heavy-duty drawer slides with nylon rollers
- Includes three full-size pans



CONVECTED DRAWER WARMER				
Model	Dimensions W x D+ x H	Voltage Single Phase	Watts	Ship Weight
CDW-3N	421 x 774 x 762 mm	230	933	81 kg
 Includes 32 mm 	for drawer handle.			-

All Convected Drawer Warmer Models Feature:

Models Shipped with: One 152 mm deep food pan per drawer, low profile 51 mm casters, 1829 mm cord and plug. Cord Location: Back of unit, top right corner.



Drawer Warmer Solutions



Drawer Warmers

Hold everything from meat to vegetables to rolls in the Hatco Drawer Warmers. Built for tough kitchen duty with rugged construction and heavy-duty hardware, these warmers keep a variety of foods hot and fresh until served.

- Standard and narrow widths available
- 1-, 2-, 3- or 4-drawer freestanding or 1-, 2- or 3-drawer built-in models
- Completely insulated individual cavities provide maximum energy efficiency
- Each drawer has a food pan, recessed individual thermostatic control, temperature monitor, vent slides and power switch
- Stainless steel construction throughout
- 12-gauge stainless steel heavy-duty drawer slides with nylon rollers
- For additional humidity, see illustration on following page
- Standard width Drawer Warmer pans lift straight out of drawer (HDW-1N, -2N and -3N models require tipping the pan to install)



FREESTANDING DRAWER WARMERS

Model	Dimensions W x D* x H (Height excludes legs/casters)	Voltage Single Phase	Watts	Ship Weight
HDW-1	749 x 575 x 279 mm	240	450	44 kg
HDW-2	749 x 575 x 537 mm	240	900	76 kg
HDW-3	749 x 575 x 794 mm	240	1350	106 kg
HDW-4	749 x 575 x 1051 mm	240	1800	134 kg

All Freestanding Drawer Warmer Models Feature:

HDW-1, -2 and -3 Shipped with: One 152 mm deep food pan per drawer, 102 mm plastic legs, 1829 mm cord and plug. HDW-4 Shipped with: One 152 mm deep full pan per drawer, 152 mm stainless steel legs, 1829 mm cord and plug. Cord Location: Back of unit, lower left corner.

FREESTANDING NARROW DRAWER WARMERS

Model	Dimensions W x D* x H (Height excludes legs/casters)	Voltage Single Phase	Watts	Ship Weight
HDW-1N	530 x 686 x 279 mm	240	450	44 kg
HDW-2N	530 x 686 x 537 mm	240	900	76 kg
HDW-3N	530 x 686 x 794 mm	240	1350	106 kg

All Freestanding Narrow Drawer Warmer Models Feature:

Models Shipped with: One 152 mm deep food pan per drawer, 102 mm plastic legs, 1829 mm cord and plug. Cord Location: Back of unit, lower left corner.

BUILT-IN DRAWER WARMERS

	Dimensions	Voltage		
Model	W x D* x H (Width & Height excludes front mounting flange)	Single Phase	Watts	Ship Weight
HDW-1B	715 x 568 x 248 mm	240	450	40 kg
HDW-2B	715 x 568 x 506 mm	240	900	72 kg
HDW-3B	715 x 568 x 763 mm	240	1350	106 kg

All Built-In Drawer Warmer Models Feature:

Models Shipped with: One 152 mm deep food pan per drawer and 1524 mm conduit.

BUILT-IN NARROW DRAWER WARMERS				
Model	Dimensions W x D* x H (Width & Height excludes front mounting flange)	Voltage Single Phase	Watts	Ship Weight
HDW-1BN	494 x 679 x 248 mm	240	450	40 kg
HDW-2BN	494 x 679 x 506 mm	240	900	72 kg
HDW-3BN	494 x 679 x 763 mm	240	1350	106 kg

All Built-In Narrow Drawer Warmer Models Feature:

Models Shipped with: One 152 mm deep food pan per drawer and 1524 mm conduit.

On all models above, add 32 mm to depth for drawer handle.

OPTIONS AND ACCESSORIES – PAGE 4

BUILT-IN DRAWER WARMER CUT-OUT REQUIREMENTS

Model	"W" Dimension	"D" Dimension▲	"H" Dimension
HDW-1B	720 mm	610 mm	257 mm
HDW-2B	720 mm	610 mm	514 mm
HDW-3B	720 mm	610 mm	771 mm
HDW-1BN	500 mm	720 mm	257 mm
HDW-2BN	500 mm	720 mm	514 mm
HDW-3BN	500 mm	720 mm	771 mm

▲ Depth dimension includes 38 mm for conduit connector.



HDW-3B



HDW-3 with optional casters



OPTIONS (available at time of purchase only)

RED	Warm Red
BLACK	Black
GRAY	Gray Granite
WHITE	White Granite
NAVY	Navy Blue
GREEN	Hunter Green
COPPER	Antique Copper
HDW-ITC	Digital temperature control (required on all drawers)
OS-PAN	Oversized drawer frame and pan (508 x 381 x 127 mm) in lieu of standard drawer with pan
	(standard width models only)
BIS DRAWER	Biscuit pan drawer (accommodates two 457 x 330 mm half-size sheet pans - not included) in
	lieu of standard drawer with pan (standard width models only)
HDW-CHIP	Chip guard

ACCESSORIES

HDW 6" LEG	152 mm Adjustable Stainless Steel Legs (standard on HDW-4)
HDW-CASTER-2	51 mm Dia. casters – all swivel, 2 lock – adds 57 mm to height of unit (HDW-1, -2, -3 models
	only)
HDW-CASTER-3	76 mm Diameter Locking Casters – all swivel, all lock – adds 108 mm to height of unit
	(HDW-1, -2, -3 models only)
HDW-CASTER-5	127 mm Diameter Locking Casters – all swivel, all lock – adds 159 mm to height of unit
HDW-TRIVET	Custom Trivet Raises Food Product 13 mm off bottom of full size pan
HDW-SPILL	Water/Spillage Pan (one per drawer)
HDW-SPLASH	Splash Baffle (one per drawer)
ST PAN 2	Stainless Steel Food Pan, 527 x 324 x 64 mm
HDW 6" PAN	Stainless Steel Food Pan, 527 x 324 x 152 mm
ALUM PAN	457 x 330 mm Half-Size Sheet Pan for Biscuit Pan Drawer (accommodates two)

COLORS AND FINISHES – PAGE 5









ITC - Digital temperature control **HDW-ITC** Option

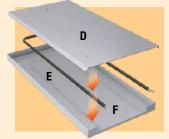


Biscuit Pan Drawer (pans not included) BIS DRAWER Option



Additional Humidity A. Stainless Steel food pan (included) A. Stalliess Steel food pair (included
 B. Splash baffle
 HDW-SPLASH Accessory
 C. Water/spillage pan (add 6 mm of

water) HDW-SPILL Accessory




Prevents chips from reaching the element D. Heat shield (included)

- E. Heating element (included) F. Chip guard HDW-CHIP Option (standard

width shown)





Paint Chip Sample Colors

DESIGNER COLORS





Warm Red

Black



White

Granite

Gray Granite



Navy Blue





Hunter

Green



Antique Copper

Colors are a representation and may not exactly match our colors. Consult factory for possible color matching options on these colors. Non-standard colors are non-returnable.

To order a Hatco Paint Chip & Stone Sample Colors Sheet, visit www.hatcocorp.com / Order Literature / Sales Literature / Sell Sheets.



Scan with web-enabled mobile device to visit www.hatcocorp.com



Hatco Corporation St. George's House | Rearsby Business Park Gaddesby Lane | Rearsby | Leicestershire L37 4YH Tel: 01509 260 140 | Fax: 01509 260 151 www.hatcocorp.com | sales@gamblefs.co.uk