

Atosa WTF160L Refrigerated Countertop with Rear Sliding Door Access



The Atosa WTF160L offers a fantastic option to showcase your products in a refrigerated display. With sliding door easy access, it offers a great opportunity to present your goods in an aesthetically pleasing manner.

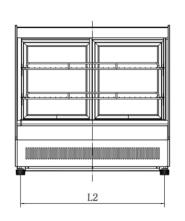
- Stainless Steel Interior and Exterior Structure
- ${\boldsymbol{ \oslash } } \quad {\rm Ventilated} \ {\rm Cooling} \\$
- ✓ LED Interior Lighting
- ✓ Double Safety Glass at the Front
- 𝔄 Automatic Defrost

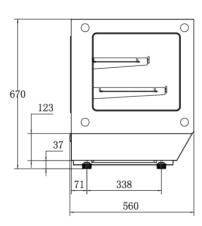
- 𝔄 Digital Thermostat
- ♂ Adjustable Feet
- ${\displaystyle \textcircled{O}} \hspace{0.1in} {\rm Sliding} \hspace{0.1in} {\rm Glass} \hspace{0.1in} {\rm Rear} \hspace{0.1in} {\rm Door}$
- ${\displaystyle \textcircled{O}}$ Single Safety Glass at the Rear
- Stainless Steel Shelves

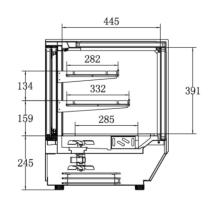
SPECIFICATIONS

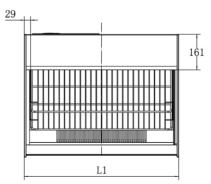
Summary		Power and Performance		
Brand	Atosa	Annual Consumption	1683	
Model	WTF160L	Voltage (V/HZ/PH)	220-240/50/1	
Shelves (Excluding Base)	2	Power (W)	242	

Key Specifications		Weights and Dimensions	
Gross Capacity (Litre)	160	Exterior Dimension (WxDxH) mm	900 x 560 x 670
Gas Refrigerant	R290	Packing Dimension (WxDxH) mm	984 x 641 x 790
Climate Class	3	Shelf Dimensions (mm)	850 x 288, 850 x 338
Energy Efficiency Class	С	Insulation Thickness (mm)	20
Refrigerant Type	Ventilated	Maximum Load Per Shelf (kg)	7
Temperature (°C)	+2° to +8°	Net Weight (kg)	75
Cooling Method	Air Defrost	Gross Weight (kg)	97
Thermostat	Dixell / Carel		
Compressor	Embraco		









2	WTF160L	900			850	
1	WTF120L	700			650	
		L1·	(mm)	L2	(mm)	

