

### LINCAT FILTERFLOW WMB WALL MOUNTED AUTOMATIC FILL BOILER - BLACK GLASS - 7L CAPACITY - 3.0 KW

### MODEL: WMB7F/B



Do your employees often have to wait in line for the office kettle to boil? Well, this FilterFlow Automatic Wall Mounted Water Boiler provides hot water on tap 24/7, making tea round lethargy a thing of the past. Compact for limited spaces, the boiler comes with a built-in water filtration system which improves the water quality. And changing the high-volume cartridges is as easy as changing a lightbulb.



#### PRODUCT OPTIONS AND ACCESSORIES

- DP10 DESCALER POWDER
- FC02 FILTER CARTRIDGE 1 MICRON

#### **PRODUCT FEATURES**

- Exceptionally compact wall mounted design, perfect for locations with limited space
- High quality boiling water on tap 24 hours a day
- Built-in water filtration system improves water quality and reduces scale build-up
- Dispense temperature can be reduced to 70°C, perfect for delicate speciality teas
- High volume, easy change FilterFlow cartridge
- Allows extra room underneath the tap for larger cups, teapots, jugs and airpots to be filled
- Advanced diagnostics with LCD panel showing boiler status
- Cool-to-touch 6mm thick toughened glass fascia to withstand hard knocks







# LINCAT FILTERFLOW WMB WALL MOUNTED AUTOMATIC FILL BOILER - BLACK GLASS - 7L CAPACITY - 3.0 KW

## MODEL: WMB7F/B

WEIGHTS & DIMENSIONS	
Width	340 mil
Depth	224 mil
Height	462 mil
Weight	10.1 kg

SHIPPING DETAILS	
Ship Width	40 cm
Ship Depth	48 cm
Ship Height	45 cm
Ship Weight	11.11 kg
Number of Shipment Parcels	1
Shipping Origin Zip Code	LN6 3QZ, UNITED KINGDOM
Quick Ship Product	No
Returnable Item	No

### **PRODUCT CERTIFICATIONS**



ENERGY SPECS	
Primary Energy Source Type	Electricity
Electrical Amps	13
Electrical Voltage	230 volts
Electrical Watts	3000
Electrical Phase	Single
Kilowatts	3 kW

Number of Electrical Conductor Wires	1
Electrical Connection Type	Direct Hardwired
Electrical Plug Type	Hardwired
Number of Electrical Plugs	Not Applicable
Dedicated Circuit Required	No
Energy Saving	No

ADDITIONAL SPECIFICATIONS	
Capacity Volume	7.51
Control Type	Electronic
Dispense Actuation Method	Lever
Drip Pan	No
Hourly Hot Water Output	281
Hourly Number of Hot Cups	140
•	

Internal Filter	Yes
Rapid Draw Off Hot	7.5
Rapid Draw Off Hot Cups	38 C
Temperature Maximum	96 °C
Temperature Minimum	70 °C

### **BIDDING SPECIFICATIONS**

Bidding Specifications Not Available.

Lincat reserves the right to modify specifications or discontinue models without incurring obligation. Dimensions nominal.

Document Auto-Generated January 23, 2024

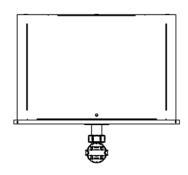





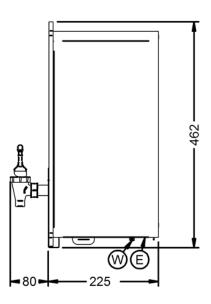


## MODEL: WMB7F/B

### **TECHNICAL DRAWING**







Lincat reserves the right to modify specifications or discontinue models without incurring obligation. Dimensions nominal.

Document Auto-Generated January 23, 2024

