SALAD SPINNER ES-200

Capacity per cycle: 12 Kg. / 26 lbs.







SALES DESCRIPTION

Fast, sleek, quiet, user-friendly, safe, smooth running commercial salad spinner, designed to efficiently dry up to 12 Kg. / 26 lbs. of salad per cycle at a maximum speed of 900rpm.

Portable. Equipped with locking wheels. Cycle memory. 2-speed-appliance.

FEATURES AND BENEFITS

- ✓ Sammic salad spinners dry lettuce and other vegetables in as low as 1-3 minutes owing to their fast speed (900 r.p.m), ensuring good product quality.
- Equipped with powerful three-phase motors controlled by highly reliable electronic speed variator, which enables the salad dryer to be connected to a single-phase electrical mains supply.
- Stainless steel construction.
- Lightweight and removable stainless steel basket.
- Compact geometry: easily fits under conventional standard countertops.
- Equipped with castors allowing the operator to wheel unit around the kitchen and under a countertop for easy storage.
- √ Transparent, heavy duty lid for ease of control.
- ✓ Lid equipped with a self-opening mechanism, for ease of access to basket.
- ✓ User-friendly, waterproof control panel. Advanced features
- ✓ Electronic timer with 3 fixed cycles.
- √ Weight distribution detection system (VCS) to prevent rattling of the unit. Self lock-in mechanism to ensure basket is properly secured before cycle starts.
- Braking system safety mechanism: allowing basket to stop turning as soon as lid opens.
- ✓ An indicator appears when the door is open.

NCLUDES

Castors with brake.

√ Stainless steel drying basket.











www.sammic.co.uk

Food Service Equipment Manufacturer Unit 2, Trevanth Road Troon Industrial Park LE4 9LS - Leicester

uksales@sammic.com Tel.: +44 0116 246 1900



Project	Date
Item	Qty

Approved



SALAD SPINNER ES-200

Capacity per cycle: 12 Kg. / 26 lbs.



SPECIFICATIONS

Capacity per load: 12 Kg

Drainer hourly production: 240 Kg - 720 Kg

Timer (min-max): 60 " - 120 " - 180 "

2 speed: (350 rpm - 900 rpm)

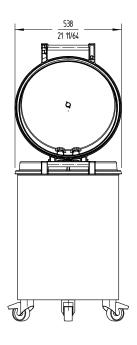
Motor speed: 900 rpm Total loading: 550 W

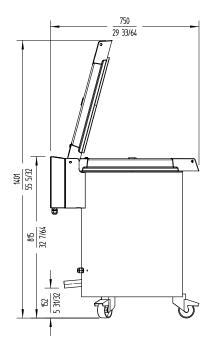
External dimensions (WxDxH)

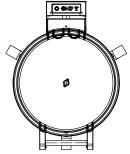
✓ Width: 540 mm✓ Depth: 750 mm

✓ Height: 815 mm

Net weight: 52 Kg







AVAILABLE MODELS

1000710 Salad dryer ES-200 230/50-60/1

* Ask for special versions availability



www.sammic.co.uk

Food Service Equipment Manufacturer Unit 2, Trevanth Road Troon Industrial Park LE4 9LS - Leicester

uksales@sammic.com Tel.: +44 0116 246 1900



Project	Date
Item	Qty