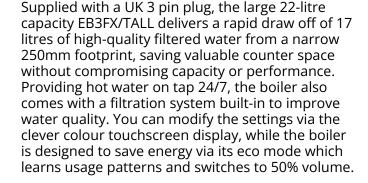


LINCAT FILTERFLOW COUNTER-TOP AUTOMATIC FILL TALL WATER BOILER - 17 LITRES - 3.0 KW

MODEL: EB3FX/TALL







PRODUCT OPTIONS AND ACCESSORIES

- BR56 EB6FX WALL BRACKET
- EBHF01 Lincat EB Hands Free Tap Adaptor

PRODUCT FEATURES

- For high volume requirements, with rapid draw off of 17 litres
- Easily operated from a large, colour touchscreen display. Menu navigation is quick and easy with the temperature and timer simple to adjust
- Narrow 250 mm footprint saves valuable counter space without compromising capacity or performance
- Built-in water filtration system improves water quality and reduces scale build-up. High volume, easy change FilterFlow cartridge
- UK 3 pin plug
- Eco setting reduces the volume of boiling water by 50% for quieter periods. The intelligent predictive eco setting learns usage patterns and switches between eco mode and standard mode to deliver the required hot water output in the most economical way
- 7-day timer allows the boiler to be programmed to switch off overnight or at weekends to conserve energy
- Enhanced diagnostics identify possible causes. The on screen diagnostic information will enable the engineer to identify the parts needed and repair your water boiler at first visit







LINCAT FILTERFLOW COUNTER-TOP AUTOMATIC FILL TALL WATER BOILER - 17 LITRES - 3.0 KW

MODEL: EB3FX/TALL

WEIGHTS & DIMENSIONS	
Width	250 mil
Depth	525 mil
Height	685 mil
Weight	16 kg

SHIPPING DETAILS	
Ship Width	78.5 cm
Ship Depth	36.6 cm
Ship Height	53 cm
Ship Weight	17.6 kg
Ship Method	Small Parcel (FedEx, UPS, DHL)
Shipping Package Type	Pieces
Shipping Origin Zip Code	LN6 3QZ, UNITED KINGDOM
Quick Ship Product	No

WATER, PLUMBING, AND DRAINAGE SPECS	
Water Line Required	Yes
Water Connection Source Type	Water Main
Water Inlet Size	0.75 in
Water Inlet Pressure	6 Bar
Drain Line Required	No

PRODUCT CERTIFICATIONS

Made in UK	JK SA	IPX3
------------	----------	------

ENERGY SPECS	
Primary Energy Type	Electric
Electrical Total Amperage	13 A
Electrical Volts	230V
Electrical Total Wattage	3000 W
Electrical Kilowatts	3 kW
Electrical Phase	1-Phase

Electrical Plug Type	UK 3-Pin Plug
Number of Electrical Plugs	1
Electrical Connection Type	Cord and Plug
Number of Electrical Conductor Wires	1
Dedicated Circuit Required	No
Electrical Remarks	Single

ADDITIONAL SPECIFICATIONS	
Capacity (Volume)	22
Construction Materials	Stainless Steel
Control Type	Electronic
Hourly Hot Water Output	311
Hourly Number of Hot Cups	155

Rapid Draw Off Hot	17 l
Rapid Draw Off Hot Cups	85 C
Ventless Cooking Technology	No
Temperature Maximum	98 °C
Temperature Minimum	70 °C

BIDDING SPECIFICATIONS (SHORT FORM SPECS)

Bidding Specifications Not Available.

Lincat reserves the right to modify specifications or discontinue models without incurring obligation. Dimensions nominal.

Document Auto-Generated March 24, 2025

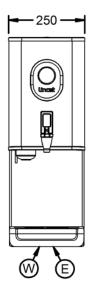


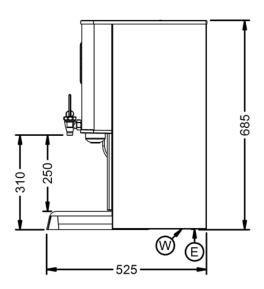


MODEL: EB3FX/TALL

TECHNICAL DRAWING







Lincat

Lincat reserves the right to modify specifications or discontinue models without incurring obligation. Dimensions nominal.