



**(1)** 



## IM-30CNE-HC / IM-30CNE-HC-25 CUBE ICE MAKERS



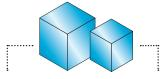


## **Key Features**

The IM-3oCNE-HC and IM-3oCNE-HC-25 are compact sized cube ice makers, which utilise Natural Refrigerant R290.



- Energy efficient, with the IM-3oCNE-HC generating 19% energy savings compared to HFC equivalent model.  $^{\ast}$
- Members of the Emerald Class, Hoshizaki's new range of climate friendly ice makers.
- Can produce up to 30 kg and 25 kg of cube ice per 24 hours respectively (AT.10°C.WT.10°C).
- Unique ice making system that has an automatic rinse cycle. After every new batch of ice, the water reservoir drains and refills with fresh water. System comes with a magnetic water pump that has no direct coupling, which prevents
- ${\bf Closed\ water\ circuit\ offers\ the\ ultimate\ contamination\ protection, by\ reducing}$ the number of points at which impurities can enter the ice making process.
- Electronically controlled to ensure an optimised ice making process under varying circumstances without the need for physical adjustments. Quality of ice is always consistent.
- Easily cleanable air filter allows end-users to carry out routine cleaning schedules. Extends product life expectancy and reduces the frequency and costs of maintenance call-outs.
- Stainless steel exterior with integrated door handles provides a hygienic and high quality finish.
- Based on Internal comparative study. Please contact your local sales branch to find out more.





IM-30CNE-HC-25 Ice: Cube (S)



### **Available Models**

HOSHIZAKI

Model	Air Cooled	Water Cooled
IM-30CNE-HC	<b>~</b>	
IM-30CNE-HC-25	<b>~</b>	

### **Bins**

Model	Type of Bin	Max. Bin Capacity approx.
IM-30CNE-HC	Self-contained	11.5kg
IM-30CNE-HC-25	Self-contained	11.5kg

#### **Production**

Model	Ice Production per 24h approx.	Temperature	Ice Production per Cycle approx.	Water Consumption per 24h approx.
IM-30CNE-HC	30kg 26kg 24kg	AT.10°C, WT.10°C AT.21°C, WT.15°C AT.32°C, WT.21°C	o.4kg/18 pcs	0,11m³ 0,07m³ 0,06m³
IM-30CNE-HC-25	25kg 23kg 19kg	AT.10°C, WT.10°C AT.21°C, WT.15°C AT.32°C, WT.21°C	o.27kg/21 pcs	0,15m³ 0,08m³ 0,07m³









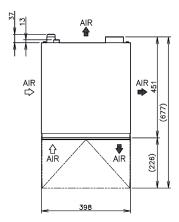




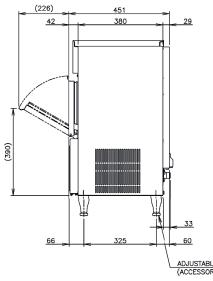
# IM-30CNE-HC / IM-30CNE-HC-25 CUBE ICE MAKERS

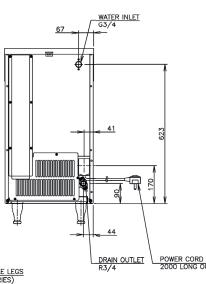
## Leading Naturally

OCAD drawings available on our website









### **Specifications**

•	
Dimensions W x D x H (mm)	398mm x 451mm x 695mm
AC Supply Voltage	1 PHASE 220-240V 50Hz
<b>Electric Consumption</b> (AT.32°C, WT.21°C)	230W
<b>Heat Rejection</b> (AT.32°C, WT.21°C)	540W
Refrigerant Charge	R290/65g
Isolation	Polyurethane
Weight Gross / Net	39 kg / 34 kg

## **Operation Requirements**

Ambient Temperature	1 - 40°C
Water Supply Temperature	5 - 35°C
Water Supply Pressure	0,7-8bar (0,07-0,8MPa)
Voltage Range	Rated Voltage ± 6%

### **Accessories**

Scoop	
Leg	
Installation Kit	Ī