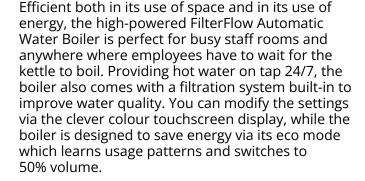


LINCAT FILTERFLOW COUNTER-TOP AUTOMATIC FILL WATER BOILER - W 250 MM - 4.5 KW

MODEL: EB4FX







PRODUCT OPTIONS AND ACCESSORIES

- DP10 DESCALER POWDER
- BR55 EB3FX AND EB4FX WALL BRACKET
- FC04 EBFX WATER FILTER FROM 2015
- EBHF01 Lincat EB Hands Free Tap Adaptor

PRODUCT FEATURES

- Higher power model delivering an increased output per hour compared to the EB3FX
- Narrow 250mm footprint saves valuable counter space without compromising capacity or performance
- Built-in water filtration system improves water quality and reduces scale build-up. High volume, easy change FilterFlow cartridge
- Easily operated from a large, colour touchscreen display. Menu navigation is quick and easy with the temperature and timer simple to adjust
- Eco setting reduces the volume of boiling water by 50% for quieter periods. The intelligent predictive eco setting learns usage patterns and switches between eco mode and standard mode to deliver the required hot water output in the most economical way
- 7-day timer allows the boiler to be programmed to switch off overnight or at weekends to conserve energy
- Enhanced diagnostics identify possible causes. The on screen diagnostic information will enable the engineer to identify the parts needed and repair your water boiler at first visit







LINCAT FILTERFLOW COUNTER-TOP AUTOMATIC FILL WATER **BOILER - W 250 MM - 4.5 KW**

MODEL: EB4FX

WEIGHTS & DIMENSIONS	
Width	250 mil
Depth	525 mil
Height	596 mil
Weight	13.4 kg

SHIPPING DETAILS	
Ship Width	69.5 cm
Ship Depth	36.6 cm
Ship Height	53 cm
Ship Weight	14.74 kg
Ship Method	Small Parcel (FedEx, UPS, DHL)
Shipping Package Type	Pieces
Shipping Origin Zip Code	LN6 3QZ, UNITED KINGDOM
Quick Ship Product	No

WATER, PLUMBING, AND DRAINAGE SPECS	
Water Line Required	Yes
Water Connection Source Type	Water Main
Water Inlet Size	0.75 in
Water Inlet Pressure	6 Bar
Drain Line Required	No

PRODUCT CERTIFICATIONS



ENERGY SPECS	
Primary Energy Type	Electric
Electrical Total Amperage	20 A
Electrical Volts	230V
Electrical Total Wattage	4500 W
Electrical Kilowatts	4.5 kW
Electrical Phase	1-Phase

Electrical Plug Type	Hardwired
Number of Electrical Plugs	Not Applicable
Electrical Connection Type	Direct Hardwired
Number of Electrical Conductor Wires	1
Dedicated Circuit Required	No
Electrical Remarks	Single

ADDITIONAL SPECIFICATIONS	
Capacity (Volume)	15
Construction Materials	Stainless Steel
Control Type	Electronic
Hourly Hot Water Output	45
Hourly Number of Hot Cups	225

Rapid Draw Off Hot	11
Rapid Draw Off Hot Cups	55 C
Ventless Cooking Technology	No
Temperature Maximum	98 °C
Temperature Minimum	70 °C

BIDDING SPECIFICATIONS (SHORT FORM SPECS)

Bidding Specifications Not Available.

Lincat reserves the right to modify specifications or discontinue models without incurring obligation. Dimensions nominal.

Document Auto-Generated March 24, 2025



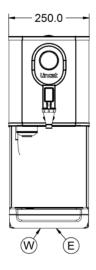


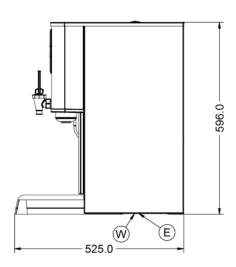


MODEL: EB4FX

TECHNICAL DRAWING







Lincat reserves the right to modify specifications or discontinue models without incurring obligation. Dimensions nominal.

Document Auto-Generated March 24, 2025