

LINCAT SILVERLINK 600 FREE-STANDING AMBIENT OPEN-TOP PEDESTAL WITH DOORS - W 300 MM

MODEL: CC3



Designed to suite with other products in the Silverlink 600 range, the Pedestal's adjustable shelf provides flexibility for storing bulky items. Silverlink 600 counter-top units are securely attached to the pedestal by means of fixing the screws suppliedNot suitable for use with gas products.

SILVERLINK 600

PRODUCT OPTIONS AND ACCESSORIES

PSH3 Pedestal Shelf

PRODUCT FEATURES

- Designed to suite with the Silverlink 600 range
- Silverlink 600 counter-top units are securely attached to pedestals by means of fixing screws supplied
- · Adjustable shelf provides flexibility for storing bulky items
- · Adjustable feet for alignment even on uneven floors







LINCAT SILVERLINK 600 FREE-STANDING AMBIENT OPEN-TOP PEDESTAL WITH DOORS - W 300 MM

MODEL: CC3

WEIGHTS & DIMENSIONS	
Width	300 mm
Depth	600 mm
Height	660 mm
Weight	13.6 kg

SHIPPING DETAILS	
Ship Width	70 cm
Ship Depth	70 cm
Ship Height	49.5 cm
Ship Weight	14.96 kg
Number of Shipment Parcels	1
Shipping Origin Zip Code	LN6 3QZ, UNITED KINGDOM
Quick Ship Product	No
Returnable Item	No

PRODUCT CERTIFICATIONS



ENERGY SPECS	
Primary Energy Source Type	Not Applicable
Electrical Connection Type	Not Applicable
Electrical Plug Type	Not Applicable
Number of Electrical Plugs	Not Applicable
Dedicated Circuit Required	No
Energy Saving	No

ADDITIONAL SPECIFICATIONS	
Factory Install Only	No
Legs or Casters	Legs
Number of Shelves	1

BIDDING SPECIFICATIONS

Bidding Specifications Not Available.

Lincat reserves the right to modify specifications or discontinue models without incurring obligation. Dimensions nominal.

Document Auto-Generated January 23, 2024

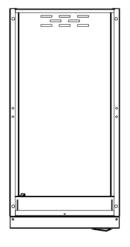


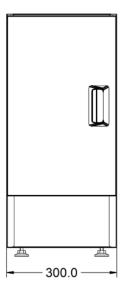


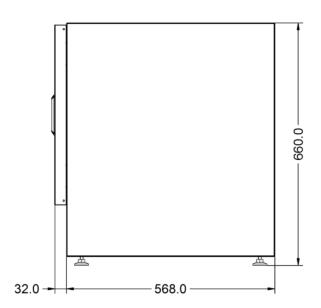


MODEL: CC3

TECHNICAL DRAWING







Lincat reserves the right to modify specifications or discontinue models without incurring obligation. Dimensions nominal.

Document Auto-Generated January 23, 2024

