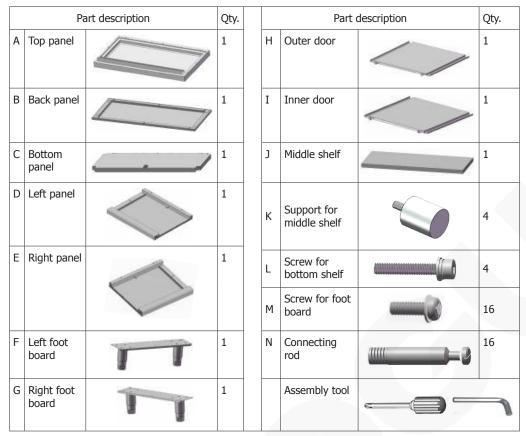
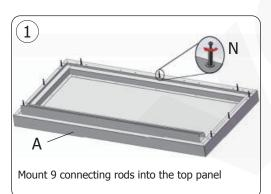
VOGUE

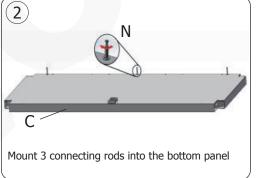
Stainless Steel Floor Cupboard: FU584/FU585/FU586/FU587:

Assembly Instructions

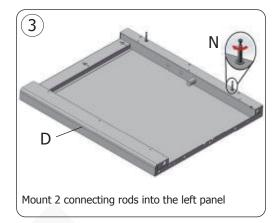
Packed parts

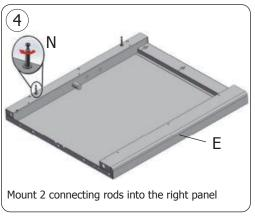


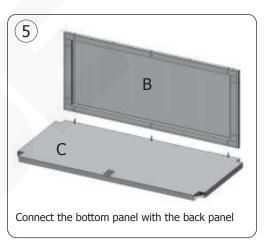


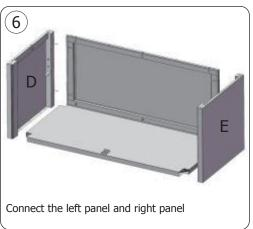


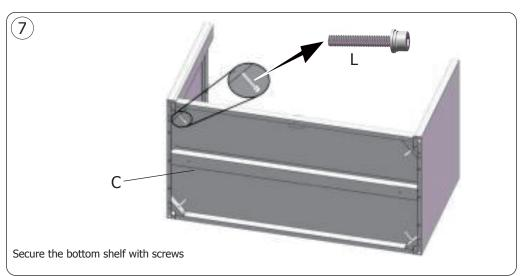
Manual size: A4 folded into A5



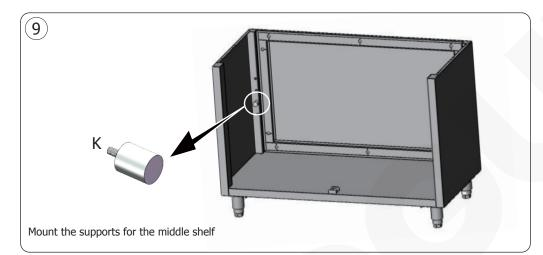


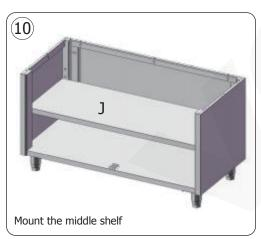


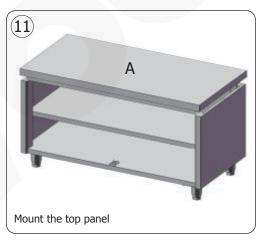




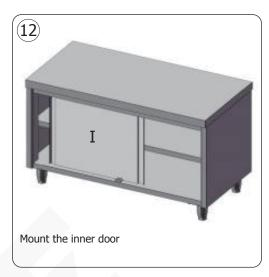
8 Fix the left/right food board on the bottom shelf, each with 8 screws







Manual size: A4 folded into A5





- Cleaning, Care & Maintenance
 Before using for the first time the cupboard should be cleaned thoroughly.
 Clean the cupboard regularly using a cleaning agent suitable for use with stainless steel.
 Always remove cleaning agent residue. This can discolour the surface of the cupboard.
 Never leave the surfaces damp as this can cause discolouration.



UK	+44 (0)845 146 2887	Fourth Way, Avonmouth, Bristol, BS11 8TB United Kingdom
Eire		Unit 9003, Blarney Business Park, Blarney Co. Cork, Ireland
NL	040 - 2628080	
FR	01 60 34 28 80	
BE-NL	0800-29129	

BE-FR	0800-29229	
DE	0800 - 1860806	
ES	901-100 133	
AU	1300 225 960	15 Badgally Road, Campbelltown, 2560, NSW, Australia

FU584 to FU587_ML_A5_v1_2024/02/26

FU584 to FU587_ML_A5_v1_20240226.indd 2 2024/2/26 11:07